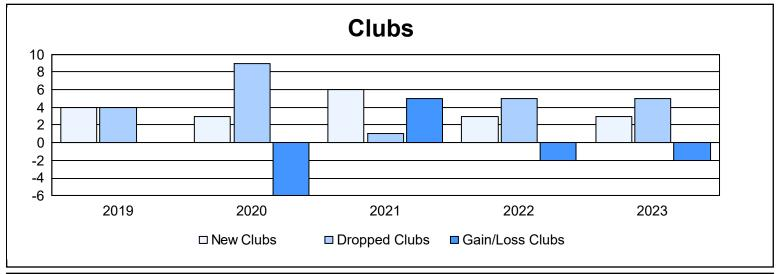
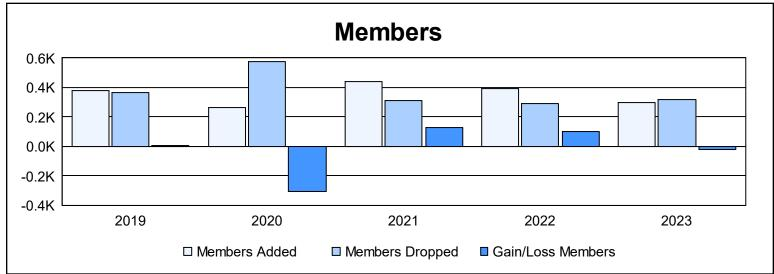
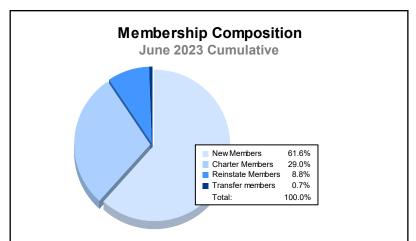
District 316 G

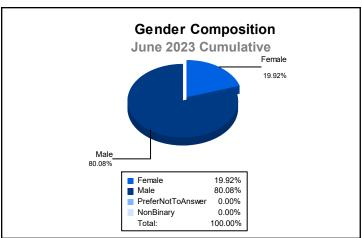
As of June 2023 Cumulative

Year	New Clubs	Dropped Clubs	Gain/ Loss Clubs	New Members	Charter Members	Reinstate Members	Transfer Members	Total Member Added	Total Members Dropped	Gain/ Loss Members
2018-2019	4	4	0	250	108	17	1	376	368	8
2019-2020	3	9	-6	142	88	32	5	267	576	-309
2020-2021	6	1	5	284	139	8	8	439	311	128
2021-2022	3	5	-2	313	73	4	5	395	294	101
2022-2023	3	5	-2	183	86	26	2	297	320	-23
Average	4	5	-1	234	99	17	4	355	374	-19









MBR0065 Page 2 of 2 5/10/2024 0:27:52PM